KOR KIDS OF ALL AGES!

MARSHMALLOW SHAPES





WHAT YOU WILL NEED




- One Bag of Marshmallows
- One bag of pretzel sticks
- A printed version of this instruction manual



LETS MAKE A TRIANGLE


Use **three** marshmallows and **three** pretzel sticks to recreate the picture to the right.





LETS MAKE A SQUARE


Use **four** marshmallows and **four** pretzel sticks to recreate the picture to the right.





LETS MAKE A DIAMOND


Use **four** marshmallows and **four** pretzel sticks to recreate the picture to the right.





LETS MAKE A HEXAGON

Use **six** marshmallows and **six** pretzel sticks to recreate the picture to the right.





LETS MAKE A DECAGON

Use **ten** marshmallows and **ten** pretzel sticks to recreate the picture to the right.

